# **Dual-output High-speed Response Isolator**

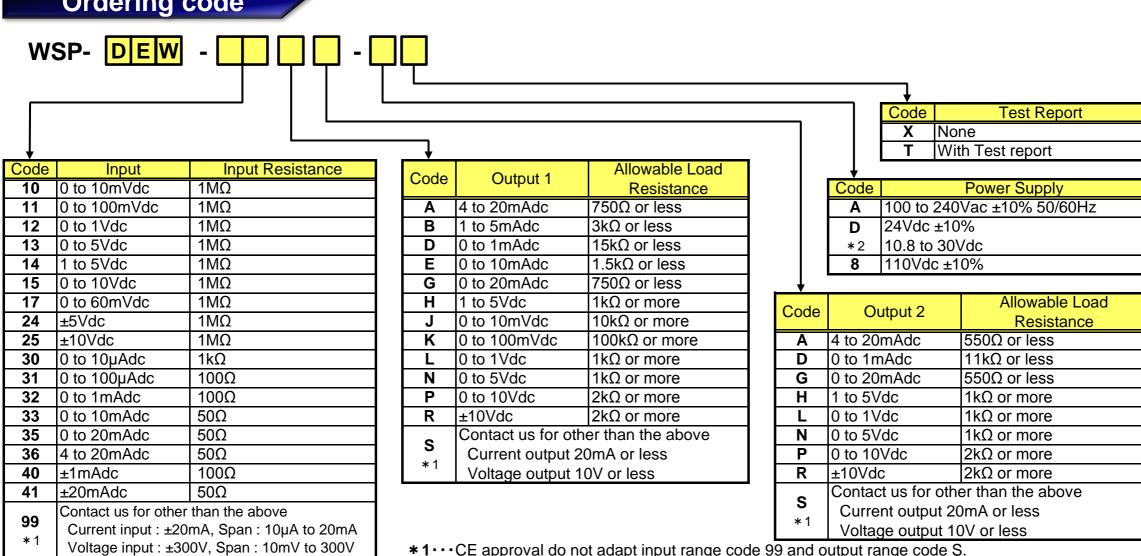


This compact plug-in, high-speed response type converter (isolator) provides 2 signal outputs which are mutually isolated between input, output and power-supply. It amplifies and converts various kinds of signal with isolation to use in the integrated instrumental control system. It is highly effective as noise countermeasures.

#### **Features**

- ★ High-speed response time 120µs
- ★ Fine zero & span adjustment by 15 turn trimmer
- ★ Zero & span adjustment ±10% full scale
- ★ Safe design by dielectric strength of 3000Vac
- ★ Compatible with 30Vdc power supply voltage
- ★ 5 years warranty, long life
- ★ CE approved

## **Ordering code**

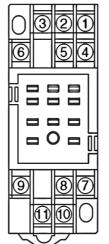


- \*1···CE approval do not adapt input range code 99 and output range code S.
- \*2···CE approval do not adapt when power supply is 10.8Vdc to 30Vdc.

### **Specifications**

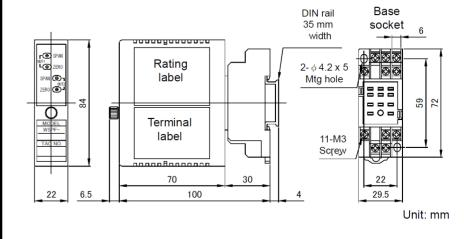
Input signal	DC current / voltage	
Output signal	DC current / voltage (2 output)	
Accuracy	±0.1% FS (at 23°C)	
Response time	Approx. 120µs ( 0 to 90%)	
Frequency response	Approx. 3.3kHz or more (Sine wave input : -3dB)	
Allowable load	Current output	
	Output 1: 15V or less of voltage drop between output	
	Output 2: 7V or less of voltage drop between output	
	Voltage output	
	Load current 5mA or less	
	*1µA or less if the output is less than 1V FS	
	. p 3. 1930 ii ii ia aaipat ia 1930 ii iair 17 1 <b>3</b>	
Zero & span adjustment	±10% FS (15 turn trimmer)	
Operating temperature range	-5 to +55°C	
Operating relative humidity	90% or less (Non-condensing)	
1 3	ζ,	
Storage temperature range	-10 to +60°C	
Temperature coefficient	±0.015% FS of span per °C	
<u>Isolation</u>	Between input, output, and power supply	
Insulation resistance	100MΩ or more with 500Vdc megger	
	Between input, output, and power supply terminal	
Dielectric strength	3000Vac for 1 minute between power supply and input/output	
	terminal,	
	2000Vac for 1 minute between input and output terminal	
Power consumption	Approx. 4.5VA (AC), Approx. 100mA (DC)	
Power supply variation	±0.1% FS (within the range of rated voltage)	
Dimensions	84(H) X 29.5(W) X 106.5(D)mm	
Weight	Approx. 150g	
Structure	Plug-in (Body part and socket part)	
Connection	M3 SEMS screw part of the base socket (Tightening torque 0.6N·m)	
Mounting	DIN rail or wall surface	
Case color and material	Ivory, ABS resin, flame retardant grade UL94V-0	
EMC directive	EN61326-1, EN61010-1, EN IEC 63000	
	Installation category : II, Pollution degree : 2	
Rated altitude	2000m or less	

### **Terminal connections**



	OVI	Symbol		Description
	1	INPUT	+	Input
	2	No.2 OUTPUT	+	No.2 Output
	3	INPUT	1	Input
	4	NC		No connection
	5	No.2 OUTPUT	1	No.2 Output
	6	NC		No connection
	7	No.1 OUTPUT	+	No.1 Output
	8	NC		No connection
	9	No.1 OUTPUT	ı	No.1 Output
	10 11	POWER	U(+) V(-)	Power Supply

#### **Demensions**



\* Specification is subject to change without notice